FTLRT-68ET


60 MAGICLOTUS ELECTRIC GRDDLE - TOP



Electric Fry-top 1/2 grooved + 1/2 smooth, plate cm.79,5x45 - 2 cooking areas



Construction - Fabricated using CrNi 18/10 AISI 304 grade Stainless Steel Scotch-Brite Satin polish Finish, incorporating 2,5mm thick worktop, rounded edges, chromed details and rear splash back. Knobs with waterproof grades IPX5. Model - Professional Electric Griddle, Smooth, Ribbed or 50 / 50, Normal or Chrome. Normal Plate in FE430B Steel and Chrome in FE510C Steel. Double thermostat, operating and safety. High durability and rapid heat up. 50 - 300degC control, Removable liquid containers. Maintenance - All serviceable parts are accessible by the easy removal of front control panel. Fittings - Appliance is supplied with adjustable feet.







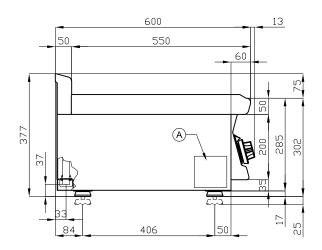


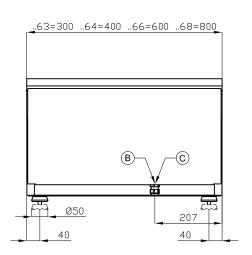


FTLRT-68ET

60 MAGICLOTUS ELECTRIC GRDDLE - TOP







Α	Data plate	В	Electrical connection	

MODEL: FTLRT-68ET

DIMENSIONS: cm. 80x 60x 28h

ELECTRIC POWER: 9 kW

VOLTAGE: 400V~3N / 230V~3

FREQUENCY: 50/60 Hz



kg: 81 m³: 0.372 mm: 830x690x650



